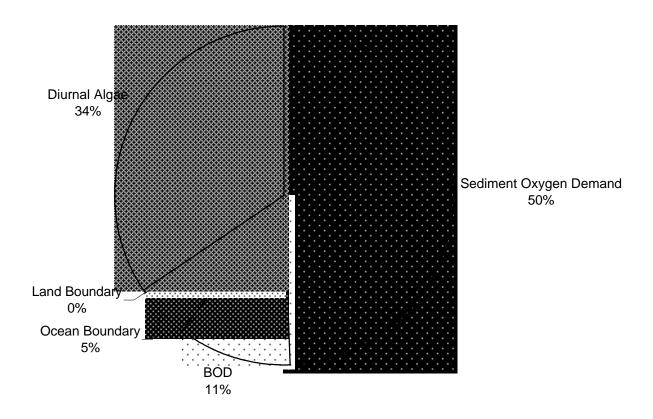
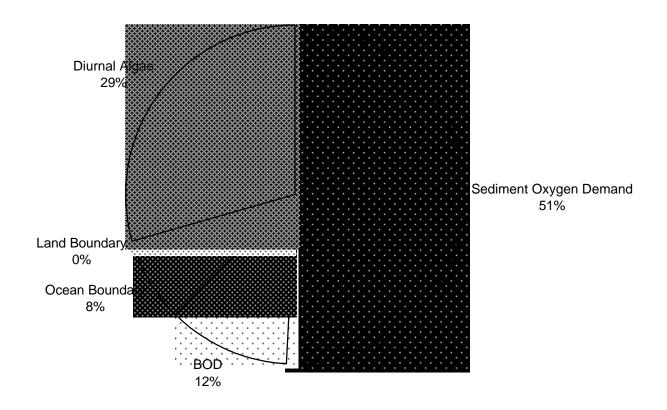
Figure 24
Components of Dissolved Oxygen Depletion
South Warren



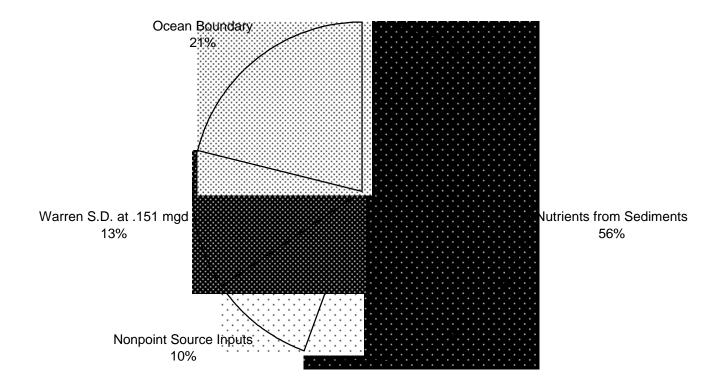
St George RIver Modeling Report DEPLW2000-2, Feb 2000 page f24

Figure 25
Components of Dissolved Oxygen Depletion
Near Warren Outfall



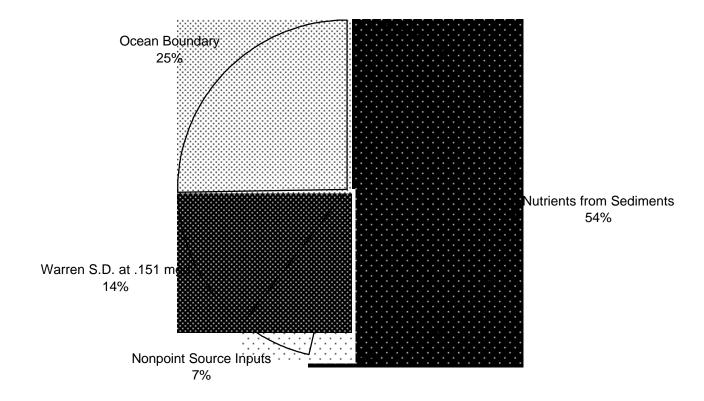
St George RIver Modeling Report DEPLW2000-2, Feb 2000 page f25

Figure 26
Components of Algae Growth
1 Mile Below Warren Village



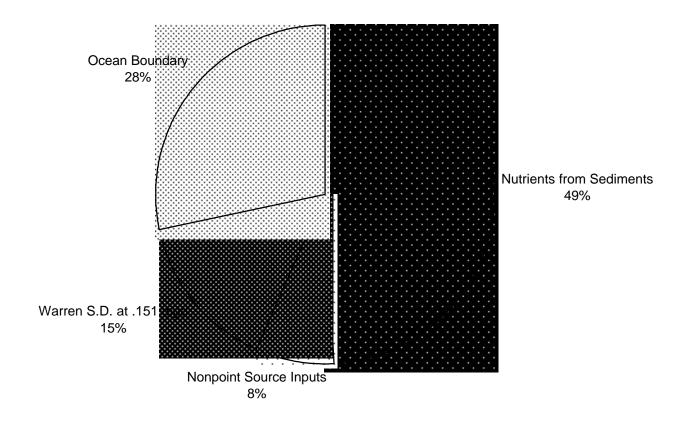
St George River Modeling Report DEPLW2000-2, Feb 2000 page f26

Figure 27
Components of Algal Growth
South Warren



St George RIver Modeling Report DEPLW2000-2, Feb 2000 page f27

Figure 28
Components of Algae Growth
Near Warren Outfall



St George River Modeling Report DEPLW2000-2, Feb 2000 page f28